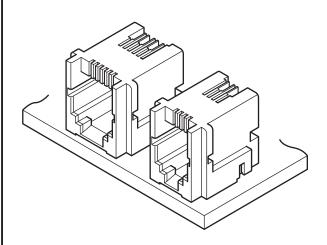


MJ CONNECTOR

1.02 mm pitch, 1.27 mm pitch/Interface Connectors/Modular jack



Upper contact (Right angle type)

The right angle version features an upper contact structure that prevents dust from entering the contact mating area.

Metal hooks

Providing excellent reliability in PCB mounting, the MJ connector comes with metal hooks that give a detectable click feeling when mounting to the board.

Shielding effect

The shielded version covers the entire connector with a metal plate and therefore offers a high level shielding effect.

Grounding circuit

The shielded cover is equipped with a secure grounding circuit.

Correspond to high-speed LAN transmission (MJ-88U-SD315K-T)

The lineup includes RJ45-type jacks corresponding to CAT5 transmission speed performances (TIA/EIA-568-A).

■ Standards

Recognized E 174260

(R::Certified LR 20812

Conforms to FCC Standard (6 circuits and 8 circuits)

Specifications

• Current rating: 1.3 A AC/DC

• Voltage rating: 250 V AC/DC

• Temperature range: -40°C to +80°C

(including temperature rise in applying electrical current)

· Contact resistance:

Initial value/ 20 m Ω max.

After environmental tests/ 40 mΩ max.

- Insulation resistance: 1,000 M Ω min.
- Withstanding voltage:

There shall be no breakdown or flashover while applying 1,000 VAC for one minute.

• Applicable PC board thickness: 1.6 mm

: 2.4 mm

(MJ-88U-SD315K-T)

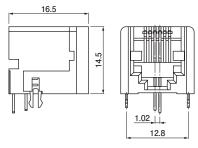
- * In using the products, refer to "Handling Precautions for Terminals and Connectors" described on our website (Technical documents of Product information page).
- * RoHS2 compliance
- * Dimensional unit: mm
- * Contact JST for details.

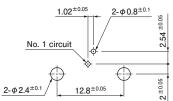
JST

Connector and PC board layout

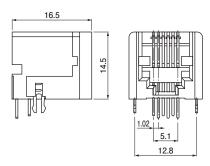
Right angle type

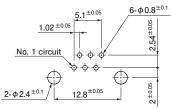
• 2/6 type



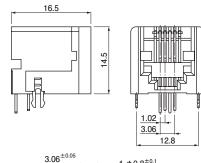


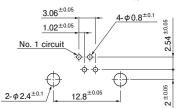
6/6 type



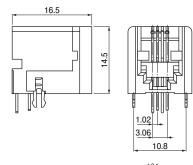


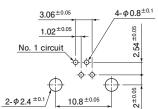
• 4/6 type





• 4/4 type





	Туре	No. of circuits	Model No.	Q'ty/box
Right angle type	2/6	2	MJ-62J-RD315	270
	4/6	4	MJ-64J-RD315	270
	6/6	6	MJ-66J-RD315	270
	4/4	4	MJ-44J-RD315	306

Material and Surface finish, etc.

Contact: Phosphor bronze,

nickel-undercoated, selective gold-plated

* Mating part: gold-plated, Soldering part: tin-plated

Housing: PBT (Glass-filled), UL94V-0 Hook pin: Brass, tin-plated

Note: 1. This product displays (LF)(SN) on a label.

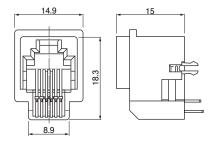
- 2. The figure of PC board layout is the figure viewed from the connector mounting side.
- 3. Tolerance for the PCB hole pitch shall be \pm 0.05, and shall not accumulate more than \pm 0.05.
- 4. Hole dimensions differ according to the type of PC board and piercing method.

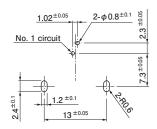
The above dimensions are reference values. Please contact JST for details.

Connector and PC board layout

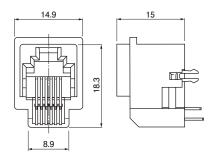
Straight type

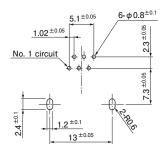
• 2/6 type



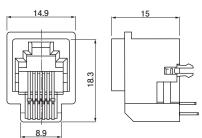


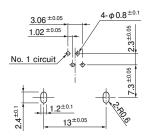
• 6/6 type





• 4/6 type





Туре		No. of circuits	Model No.	Q'ty/box
Straight type	2/6	2	MJ-62C-SD335	180
	4/6	4	MJ-64C-SD335	180
	6/6	6	MJ-66C-SD335	180

Material and Surface finish, etc.

Contact: Phosphor bronze, nickel-undercoated, overall gold-plated Housing: PBT (Glass-filled), UL94V-0, gray Hook pin: Brass, tin-plated

Note: 1. The figure of PC board layout is the figure viewed from the connector mounting side.

- 2. Tolerance for the PCB hole pitch shall be \pm 0.05, and shall not accumulate more than \pm 0.05.
- 3. Hole dimensions differ according to the type of PC board and piercing method.

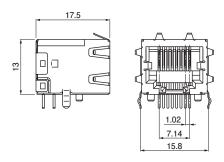
The above dimensions are reference values.

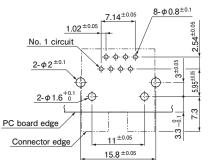
Please contact JST for details.

Connector and PC board layout

Right angle type, with shielding cover

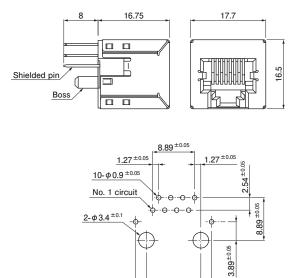
<8 circuits>





Straight type, with shielding cover

<8 circuits>



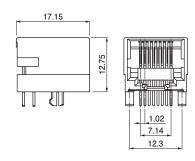
11.43 ±0.1

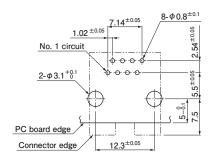
 $2.22^{\pm0.05}$

2.22 ±0.05

Right angle type, with plastic hook

<8 circuits>





Туре		No. of circuits	Model No.	Q'ty/box
Right angle	With shielding cover	8	MJ-88H-RD315K	520
type	With plastic hook	8	MJ-88R-RD315K	520
Straight type With shielding cover		8	MJ-88U-SD315K-T	144

Material and Surface finish, etc.

Contact: Phosphor bronze,

nickel-undercoated, selective gold-plated

* Mating part: gold-plated, Soldering part: tin-plated

Housing (Normal type): PBT (Glass-filled), UL94V-0, black

Housing (Straight type): LCP (Glass-filled), UL94V-0, black

Shield cover: Phosphor bronze, tin-plated

Shield pin: Phosphor bronze, copper-undercoated, tin-plated

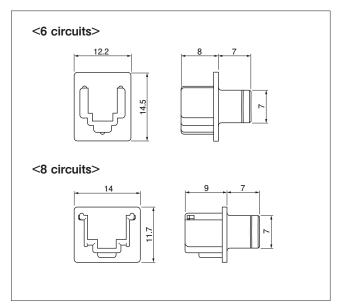
Note: 1. This product displays (LF)(SN) on a label.

- 2. The figure of PC board layout is the figure viewed from the connector mounting side.
- 3. Tolerance for the PCB hole pitch shall be \pm 0.05, and shall not accumulate more than \pm 0.05.
- The straight type comes with a PCB mounting boss designed to be pressed down into the designated hole diameter on the PC board layout.
- Hole dimensions differ according to the type of PC board and piercing method.

The above dimensions are reference values.

Please contact JST for details.

Dust cover



No. of circuits	Model No.	Q'ty/box
6	MJ-JP56K	500
8	MJ-JP68K	1,000

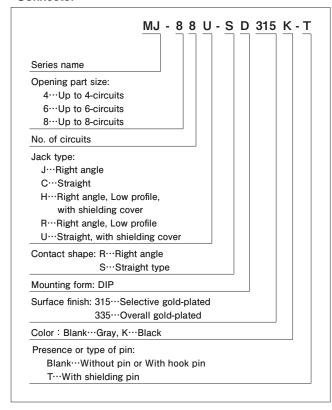
Material and Surface finish, etc.

MJ-JP56K: PA 66, UL94V-0, black MJ-JP68K: PBT, UL94V-0, black

Note: Unlisted in the UL/CSA Standards.

Model number allocation

Connector



Dust cover

